Oracle 10g Instant Client

for Windows XP Professional

Eunhee Lee, ReturnPath



What is Oracle Instant Client?

- Instant Client allows you to run your applications without installing the standard Oracle client or having an ORACLE_HOME.
- Uses significantly less disk space

SQL*Plus can be used with Instant Client.

Downloading Instant Client

 http://www.oracle.com/technology/tech/o ci/instantclient/index.html

Download Basic, SQL*PLUS, ODBC

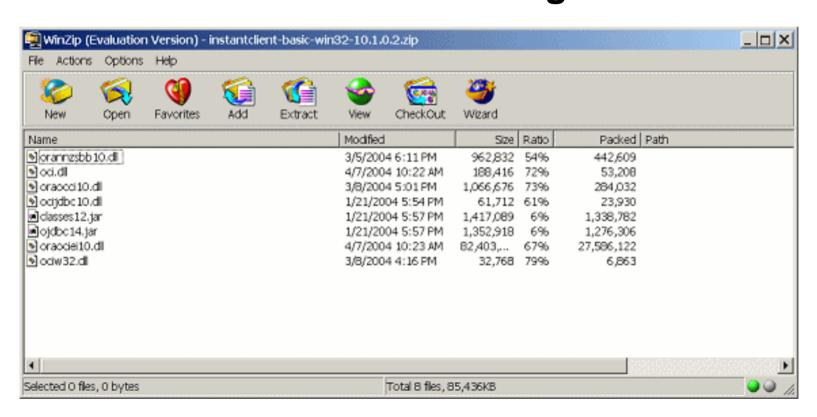
Select the Platform
 e.g. <u>Instant Client for Microsoft Windows (32-bit)</u>

Installation Steps

- Download the appropriate Instant Client packages for your platform. (All installations REQUIRE the Basic or Basic Lite package.)
- 2. Unzip the packages into a single directory such as "instantclient".
- 3. Set the library loading path in your environment to the directory in Step 2 (e.g. "instantclient").
 - UNIX platforms = LD_LIBRARY_PATH
 - On Windows = PATH should be used.
- 4. Start your application and enjoy.

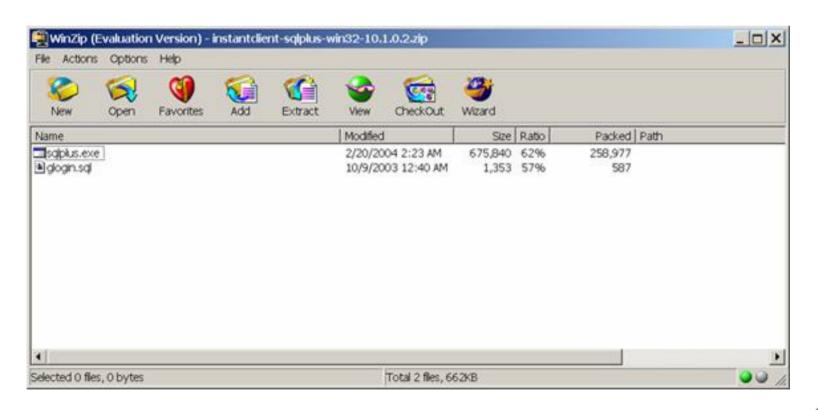
Contents of the Installer (1)

Contents of the Basic Package



Contents of the Installer (2)

Contents of the SQL*Plus Package



Environment Variables (1)

- Manage environment variables using the System Properties dialog box.
- Open Control Panel-Performance and Maintenance-System (or right-click My Computer and select "Properties").
 - In the box that opens, click the "Advanced" tab.
 - Next, click the button "Environment Variables".

Environment Variables (2)

- SET PATH=E:\OracleInstantClient;%PATH%
- SET TNS_ADMIN=E:\OracleInstantClient
- SET LD_LIBRARY_PATH=
 E:\OracleInstantClient
- SET SQLPATH=E:\OracleInstantClient
 if you use a glogin.sql

Connection Method

- Specify some form of an Oracle Net connection name or identity.
- Locate the tnsnames.ora file in the directory pointed to by TNS_ADMIN (You can use the following):
 - Method: sqlplus <user>/<password>@<tns_entry>
 e.g. sqlplus scott/tiger@daten
- Full connection string without using them the them.

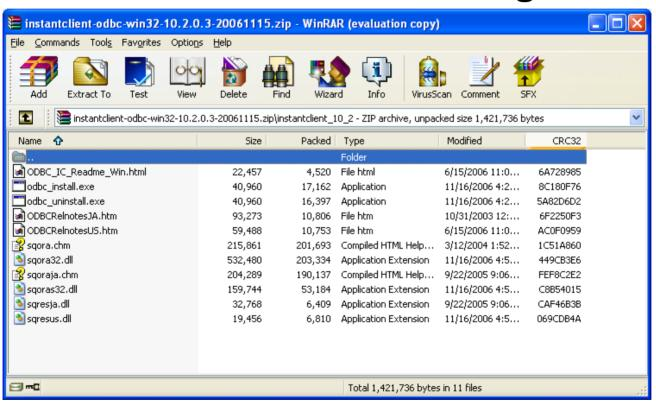
```
- Method: sqlplus
<user>/<password>@//<machine>:<port>/<service_name>
  e.g. sqlplus
scott/tiger@//bier.pinehorse.com:1521/daten
```

Using ODBC

- There is a bug when installing the ODBC.
 - You have to copy the mfc71.dll and msvcr71.dll files.
 - Copy them in c:\winnt\system or the instant client (not winnt\system) directory
- http://forums.oracle.com/forums/thread.js pa?threadID=334846&tstart=0

Contents of Installer (3)

Contents of the ODBC Package



Summary

Instant Client benefits:

- It is free!
- Downloads quickly
- Uses a small software footprint
- No reliance on typical Oracle CD installation
- Easy to deploy
- No loss of features from full-blown client
- Vendors may package their applications more easily without reliance on customer side installation.