

Securing APEX Applications

Josh Millinger, President Niantic Systems, LLC

Speaker Qualifications:

- Josh Millinger, Co-President, Niantic Systems, LLC
- CS degrees from UW-Madison, Johns Hopkins
- Former Oracle Sales Consultant and Founder of the Partner Technology Center
- 11+ Years of Oracle Web Development Experience
- Have Been Developing with and Teaching ApEx Since Well Before It Was Even Released as a Product! Started with Excel Migration

Niantic Systems

- Oracle Consulting with a Focus on Application Express
- Oracle Forms/Reports
- Discoverer

anticsystems

- Application Express Training
- Mentoring
- Customers in the Federal, Commercial, Healthcare, Higher Education, Construction verticals

Securing Your ApEx Applications

- Security Balance
- Create & Review Example Application
- Declaratively Secure Example Application
- Programmatic Measures
- Deployment Considerations
- Other Considerations

Security Balance:


How Secure is Secure Enough?

It depends on:

CVCTEN

- What you're protecting
- Who you are protecting it from
- The likelihood of someone wanting to steal what you are protecting
- The repercussions you would face if someone were to successfully steal it

Unfortunately, adding Security is typically eventdriven




Declarative & Programmatic Security Options



- *Declarative Little to no programming required
- Programmatic Requires at least a small amount of coding by the developer


Declarative Security Tools

- Authentication Authentication Scheme Gallery
- Authorization Access Control Page
- Session State Protection
- Deployment Build Status



Simple Application Example

Niantic Systems, LLC




User Authentication


Identifying the User

Authentication Considerations

- Rarely Deploy with ApEx Authentication
- Externally Managed Users e.g. Less Work(LDAP)
- Common Options in the Gallery
- Switching Schemes is Easy
 - Independent of Application
 - "Open Door" Can Be Handy
- Can Always Roll Your Own (Not Trivial)
 - LDAP vs Local Tables Example



QUICK DEMONSTRATION Changing Authentication Schemes

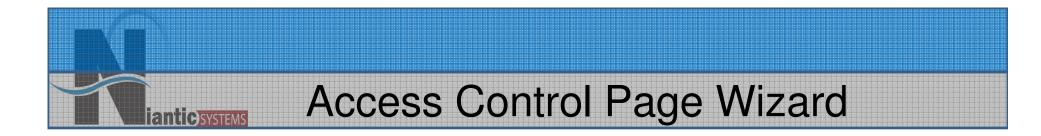


Access Control Regulating Users Within the Application


Access Control

- Managed through Authorization Schemes
- Schemes Applied Against Constructs
- Evaluation at Page or Session Level

antic) SYSTEMS



Regulating Users Within an Application the Easy Way




Access Control Page


- Admin, Edit, & View Users
- Wizard Generated Components
 - Administration Page
 - Authorization Schemes
 - Two Tables in Application Schema -APEX_ACCESS_SETUP -APEX_ACCESS_CONTROL
 - Two Static LOVs

Access Control Page, cont.

- Application Modes
- Independent of Authentication Schemes
- Applying the Authorization Schemes Still Requires Thought!



DEMONSTRATION Declarative Access Control



Session State Protection

Session State Protection

Consider this situation:

NTIC)SVSTEM

An unauthenticated malicious user visits your site. He notices that when he clicks on the View Details link for Content Items, he sees something like this:

http://hostname...:P2_CONTENT_ID:1

Session State Protection

• So he clicks the link, and then changes the 1 to a 2, so the link now looks like this:

http://hostname...:P2_CONTENT_ID:2

 But that Content Item is restricted to Members Only, and the malicious user was able to view it!

SVSTEM

Session State Protection

You have just fallen victim to one of the most popular form of hacking: URL Tampering

- Requires no programming skills
- ANYONE can learn how to do it
- And the results can be disastrous!

ntic)system

Declarative Session State Protection

- Introduced in ApEx 2.0
- How it works:
 - Rules applied to Items and Pages
 - Generates an additional Checksum and passes that as part of the URL
 - If the Checksum is absent or altered for protected item(s), the page will not render


Declarative Session State Protection:

- Unrestricted
- Restricted

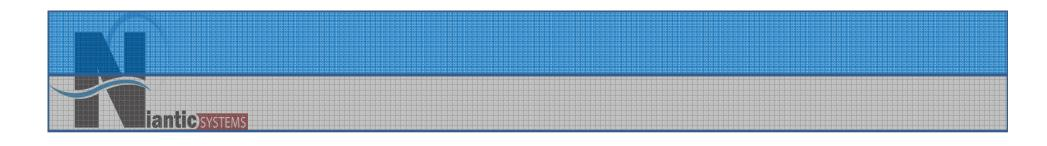
SYSTEM

*Application-Level Items *Display-Only Page-Level Items

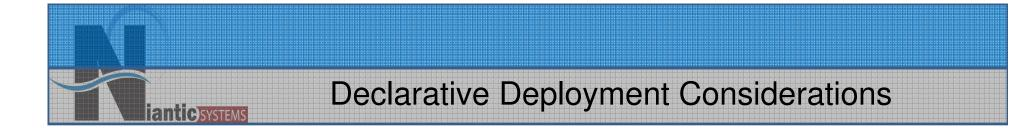
- Checksum Required: Application Level
- Checksum Required: User Level
- Checksum Required: Session Level



• DEMONSTRATION Session State Protection




Declarative Deployment Considerations



- Restrict ApEx Access
- Build Status

- Restrict ApEx Access
 - Developer Access
 - Administrator Access

antiesystem



• A QUICK LOOK

Preventing Developer Access



```
BEGIN
    WWV_FLOW_API.SET_SECURITY_GROUP_ID(
        p_security_group_id=>10);
    WWV_FLOW_PLATFORM.SET_PREFERENCE(
        p_preference_name => 'DISABLE_ADMIN_LOGIN',
        p_preference_value => 'N' );
end;
/
```


Deployment Considerations, Cont.

- Set Build Status to "Run Application Only" to disallow:
 - Debug

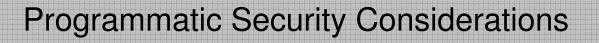
- Trace
- Developer Access

Signation Systems 3.1 Runtime Engine


- 3.1 introduced new feature to "lock down" the ApEx instance from development.
- By running scripts you can turn production instance into an entirely "Runtime" only instance that prevents all developer access



Programmatic Security Considerations



- SQL Injection Attacks
- Cross-Site Scripting Attacks
- VPD Security starts at the database level



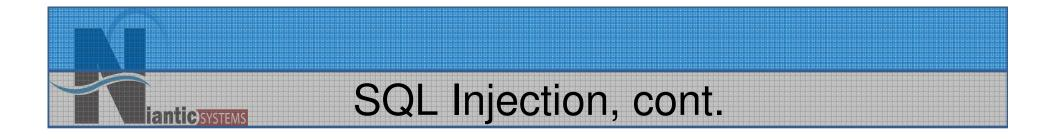
SQL Injection Attacks

SQL Injection

Consider a Simple PL/SQL Query Region...

```
DECLARE
  q varchar2(4000);
BEGIN
  q := `SELECT *
        FROM tasks
        WHERE assigned = :APP_USER ';
  IF :P1_SEARCH is not NULL THEN
        q := q || ' AND category
        = ' ||:P1_SEARCH ;
  END IF;
  return q;
END;
```

antic) SYSTEMS

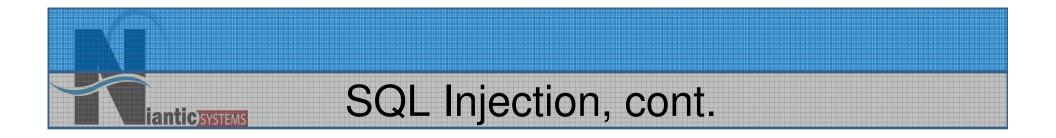


When a user provides "Email" for P1_SEARCH our query will be...


SELECT * FROM tasks

WHERE assigned=:APP_USER

AND category = `Email'



```
...but when a user provides "Email
    OR 1=1" for P1 SEARCH our
    query becomes...
            FROM tasks
           WHERE ....
             AND category =
          'Email' or
              a' = a'
....So never arbitrarily append user input into
         your application queries.
```

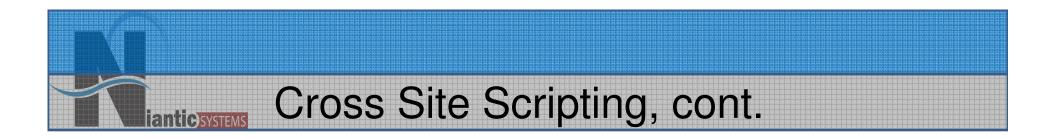


Cross Site Scripting

info@nianticsystems.com



Consider the following PL/SQL Region... HTP.P (`The value of P1_ITEM is ` || &P1_ITEM.);



A clever user could set P1_ITEM with malicious javascript like so...

Cross Site Scripting, cont.


...which would cause our simple PL/SQL region to render the offending javascript directly on our page as...

The value of P1_ITEM is <some malicious jscript>

SVSTEM

Cross Site Scripting, cont.

- Never arbitrarily render user input to the browser!
- Use tools like **htf.escape_sc** when possible to convert special characters...




...so that our region would render as... The value of P1_ITEM is &It;some malicious jscript>

...which would successfully neutralize the attempted attack.

Don't Forget the Database!

- Schema access may be possible from outside of your web application using ad-hoc query tools for example.
- VPD policies ensure access is properly controlled at the database level
- Leveraged from within ApEx at application level

anticsystems



DEMONSTRATION APEX & VPD


info@nianticsystems.com

More Extra-Application Measures

- Critical Patch Updates
- Operating System Security Patches/Updates
- Use Secure Sockets Layer (SSL)
- Password Policies (much like in ApEx 3.0)


- Decide on a Security Balance
- Use the Right Tools for the Right Jobs
 - Declarative Options
 - Programmatic Techniques
 - Consider Other Means of Data Access

nt C)SYSTEM



Thank You!

- If you're so inclined, send me questions & comments directly:
 - –Josh Millinger, Niantic Systems, LLC
 - -Phone: 609.945.3151
 - -Email: jmillinger@nianticsystems.com





info@nianticsystems.com